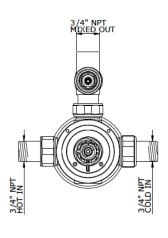
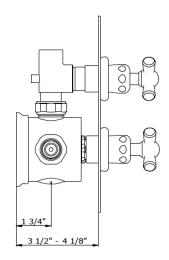
ROCKWELL WALL MOUNTED CONCEALED THERMOSTATIC CONTROL AND SHUT-OFF VALVE - US

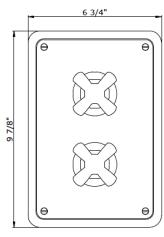
Rockwell wall mounted thermostatic control and shut-off valve mounted on rectangular plate. The crossheads are available in either all metal or Rockwell colored ceramic: lilac/Bonbon, orange/Squash, black/Graphite/Ink, white/Snowdrop, grey/Seattle, green/Willow, blue/Powder and yellow/Sherbet.

Made in England.









Technical Details

Control valve rough in depth: Max 4 1/8" Control valve rough in depth: Min 3 1/2"

Primary metal: Brass Trim height: 9 7/8" Trim width: 7 7/8"

Integrated flow control: Yes Number of handles: 2

Suggested application: Bath / shower Wax capsule thermostatic cartridge with 1

second supply failure response 1/4 turn ceramic disc flow control

Adjustable temperature safety override stop

(pre-set to 100°F)

Inlet connection size: male 3/4" NPT Outlet connection size: female 3/4" NPT Secondary outlet: Available, optional extra

Temp Min: 52°F Temp Max: 118°F Max inlet temp: 180°F

Recommended max working pressure: 75psi Recommended min working pressure: 7psi

Packed weight: 14lb

Product Notes

All dimensions are based on original specifications and are subject to change and variation.

